

175W Photovoltaic module BP 4175B



CE 🚇 🗆 🖄 🛄

ISO 9001 ISO 14001 BP Solar has been manufacturing solar wafers, cells and modules for more than 35 years. This experience shows that the best way to optimize module life and electrical energy production is to attend to every detail in the design and manufacture of our products, our process controls and testing methods. BP Solar's latest generation of 72 cell, Monocrystalline B Series solar modules offers the following benefits:



Long lasting, innovative frame design

The aluminum frame has a rounded profile for better handling comfort and is optimized for use with anti-theft bolts to increase security. It can withstand heavy snow loads (5400Pa - 112.8lb/ft²) even in end mounting.



Uniform appearance, aesthetically-pleasing Black frame and back sheet ensures the most attractive photovoltaic solution, maintaining the clean appearance of your roofline.



Improved reliability with effective cooling

IntegraBus[™] technology ensures reliable cable management while positioning the bypass diodes and junction box away from the cells ensuring cooler operation and greater energy production.



Increased energy production

High transmission ARC glass and enhanced design push the laminate to the front, maximizing the energy production and reducing dirt accumulation and soiling losses.

Enhanced warranty offer

BP Solar launches an industry leading warranty offer, with lower degradation rates on our modules manufactured beginning January 1st, 2010. Our internal testing standards that go well beyond international requirements back this innovative offer.

10 3058US-3 10/10

175W Photovoltaic module

BP 4175B

Electrical characteristics

	(1) STC 1000W/m ²	(2) NOCT 800W/m ²
Maximum power (P _{max})	175W	126W
Voltage at P _{max} (V _{mpp})	35.4V	31.5V
Current at Pmax (Impp)	4.94A	3.95A
Short circuit current (Isc)	5.45A	4.41A
Open circuit voltage (Voc)	43.6V	39.7V
Module efficiency	14.0%	
Tolerance P _{max}	-3/+5%	
Nominal voltage	24V	
Efficiency reduction at 200W/m ²	<5% reduction (efficiency 13.3)	%)
Limiting reverse current	5.45A	
Temperature coefficient of Isc	0.105%/ °C	
Temperature coefficient of $V_{\mbox{\tiny oc}}$	-0.360%/ °C	
Temperature coefficient of P_{max}	-0.45%/ °C	
⁽³⁾ NOCT	47±2°C	
Maximum series fuse rating	20A	
Application class (according to IEC 61730:2007)	Class A	
Maximum system voltage	600V (U.S. NEC) 1000V (IEC 61730:2007	n
1: Values at Standard Test Conditions (STC): 1000W/m ² irradiance, AM1.5 solar spectrum and 25°C module temperature		

Values at Standard lest Conditions (S1C): 1000W/m² irradiance, AM1.5 solar spectrum and 25°C module temperature
 Values at 800W/m² irradiance, Nominal Operation Cell Temperature (NOCT) and AM1.5 solar spectrum
 Nominal Oberation Cell Temperature: Module operation temperature at 800W/m³ irradiance. 20°C air temperature. In/s wind speed

All solar modules are individually tested prior to shipment; an allowance is made within our factory measurement to account for the typical power degradation (LID effect) which occurs during the first few days of deployment.

Mechanical characteristics

Solar cells	72 monocrystalline 5" silicon cells (125x125mm) in series	
Front cover	High transmission 3.2mm (1/8th in) ARC glass	
Encapsulant	EVA	
Back cover	Black polyester	
Frame	Black anodized aluminum (Universal II)	
Diodes	IntegraBus™ with 3 Schottky diodes	
Junction box	Potted (IP 67); certified to meet UL 1703 flammability test	
Output cables	4mm ² cable with latching MC4 connectors Asymetrical cable lengths: (-)1250mm (49.21in) / (+)800mm (31.50in) Certified as PV Wire according to UL4703 and PV1-F according to VDE EPV 01:2008-02 standards	
Dimensions	1587x790x50mm / 62.5x31.1x2in	
Weight	15.4kg / 33.95lbs	
All dimensional tolerances within	n ±1% unless otherwise stated.	

Warranty

- Free from defects in materials and workmanship for 5 years
- 93% min. power output over 12 years
- 85% min. power output over 25 years

Certification

Certified according to the extended version of the IEC 61215:2005 (Crystalline silicon terrestrial photovoltaic modules - Design qualification and type approval)

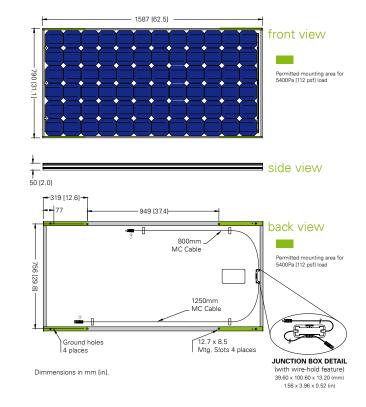
Certified according to IEC 61730-1 and IEC 61730-2. (Photovoltaic module safety

qualification, requirements for construction and testing)

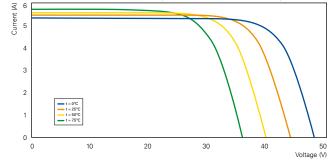
Listed to UL 1703 and ULC ORD-C1703 Standard for Safety by Intertek ETL

Manufactured in ISO 9001 and ISO 14001 certified factories

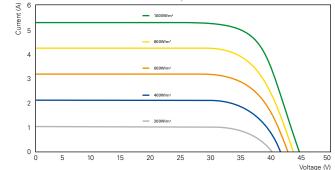
Module electrical measurements are calibrated to World radiometric reference via third party international laboratories
This data sheet complies with the EN 50380 requirements.



Dependence of the temperature



Dependence of the irradiance



Contact:

Your BP Solar partner

Find more information in: www.bpsolar.com

